Distributor Locations

EZ Loader Adjustable Boat Trailers, Inc. EZ Loader Adjustable Boat Trailers PO Box 3263 717 N. Hamilton St. Spokane, WA 99220-3263 Fax (509)489-5729 (509) 489-0181 (800) 398-5623 salesinfo@ezloader.com partsinfo@ezloader.com

EZ Loader Adjustable Boat Trailers, Inc. Sales Corporation, Inc. 21424 87th Ave. SE Woodinville, WA 98072 Fax (360) 668-3408 (360) 668-3517

EZ Loader Adjustable Boat Trailers Sales Corporation, Inc. 5305 NE 115th Ave. Portland, OR 97220 Fax (360) 668-3408 (360) 668-3517

14820 123 Ave. Edmonton AB T5L 2Y3 Fax (780) 482-0784 (780) 482-0464 (855) 482-0464

EZ Loader Adjustable Boat Trailers, Inc. Fax (936) 632-4350 Unit #3-45 Beghin Ave. Winnipeg MB R2J 4B9 Fax (204) 669-7365 (204) 669-7007 (800) 382-0668

EZ Loader Adjustable Boat Trailers, Inc. 285 Raymond Road 34 McKibbon Ave. Amaranth. ON L9W5M2 Fax (519)938-9973 (800) 323-8190 (416) 605-5940 prouse@ezloader.com

Sales Corporation, Inc. 1440 JB Michaud Drummondville QC J2C7V3 Fax (866) 827-4757 (866) 827-4757 info@groupaxess.com

EZ Loader Adjustable Boat Trailers

125 Belvedere Rd. Elkhart, IN 46514 Fax (574) 266-5757 (800) 323-8190 (574) 266-0092 ezmw@ezloader.com

PO Box 270 6533 Hwy. 126 North Midway, AR 72651 Fax (870) 481-5146 (870) 481-5138 (800) 553-7855 EZ Loader Adjustable Boat Trailers, Inc. customsales@ezloader.com customparts@ezloader.com

Sun Belt Marine, Inc. 2716 Spence St. Lufkin, TX 75904 (936) 632-6673 www.sunbeltmarine.com

EZ Loader Adjustable Boat Trailers Sales Corporation, Inc. Candia, NH 03140 Fax (603) 587-0819 (603) 587-0641 ezne@ezloader.com

EZ Loader Adjustable Boat Trailers Sales Corporation, Inc. 9 Anchor Business Centre 5851 Deale Churchton Rd. Deale, MD 20751-9600 Fax (410)867-9431 (410) 867-3926 (888) 667-3926 ezma@ezloader.com

EZ Loader Adjustable Boat Trailers Sales Corporation, Inc. 349 Wilshire Ave. SW Concord, NC 28025 Fax (704) 784-2403 (704) 784-4420 ezec@ezloader.com

EZ Loader Custom Boat Trailers, Inc. #13

EZ Loader Adjustable Boat Trailers Sales Corporation, Inc. 1462 NW Commerce Center Pkwy. Port St. Lucie, FL 34986 Fax (772) 465-0102 (772) 465-7778 ezse@ezloader.com

Windward Boats, Inc. 789 Kailua Rd. Kailua, HI 96734 Fax (808)263-3302 (808) 263-6030 www.windwardboats.com



For More Information About **EZ Loader Adjustable Trailers:**

800-398-5623 (phone) 509-489-5729 (fax) salesinfo@ezloader.com (e-mail) http://estore.ezloader.com (parts e-store)

www.ezloader.com


FIND US ON FACEBOOK

LIKE OUR PAGE









ADJUSTABL

BOAT TRAILERS











ABOUTEZ

THE REPORT OF THE PROPERTY OF THE PARTY OF T

Since 1953 Larry Johnson, founder of EZ Loader Boat Trailers and his family, have been the leaders in manufacturing boat trailers with over 10 patents and millions of trailers sold nationally and internationally throughout the years. With 4 manufacturing facilities and 11 distribution centers in North America, and 24 worldwide, EZ Loader is truly, 'How the World Gets to


> shop for any type of recreational boat trailer in roller or bunk styles, as well as galvanized, black/silver textured powder-coat, aluminum, ranging from 600 pound to 15,000 pound capacity. No other company sells, services and is more well respected around the globe than EZ Loader, manufactured

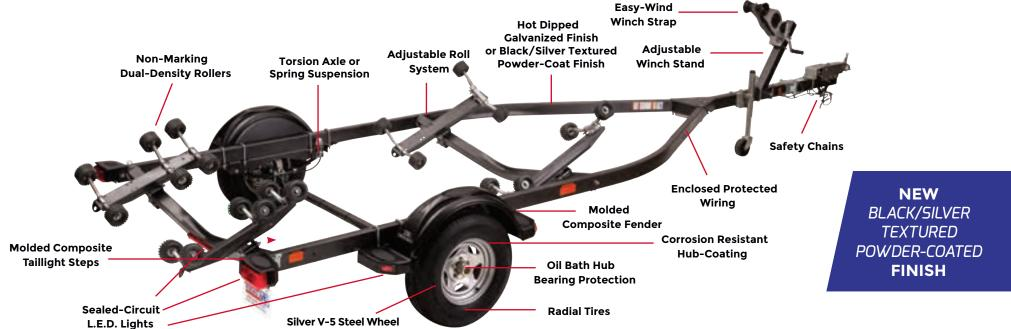
> > in the USA.

the Water.' EZ Loader is the one-stop

ABOUT ADJUSTABLE

With EZ Loader Adjustable Boat Trailers, choosing your new boat trailer With EZ Loader's infinitely adjustable models, one trailer can be adjusted to fit dozens of boats perfectly! Then, choose your finish; hot you are ready to go! Replacement parts simply bolt onto the trailer,





HOW THE WORLD GETS TO THE WATER



Need a single axle boat trailer? Look no further! EZ Loader has over 75 different single axle models for boats 12' to 24' in length. Bunk, roller, galvanized, aluminum, or our new black/silver textured powder-coat. Your search ends here, with EZ Loader Boat Trailers!



SINGLE AXLE





EZR 17 - 20 3100

EZL96R 15 - 18 3100





EZL90R 15 - 17 2350

EZB 14 - 17 1250



From 17' boats to 30' boats, EZ Loader has a tandem axle to fit your need. Available in 96" or 102" width, torsion suspension or spring suspension, and countless options to customize your new EZ Loader trailer. EZ Loader tandem axle trailers offer the security and braking power of four wheels, and the dependability of EZ Loader's 62 years of experience in the boat trailer industry.







TEZB 17 - 20 4000

TEZR 17 - 20 4000





TEZB 23 - 25 5800

TAB 20 - 23 5200



At last! A triple axle that tows so smoothly, you're vehicle will hardly know it's there! EZ Loader's advanced technology in suspension, coupled with the infinite adjustability of the trailer, means your new EZ Loader triple axle will fit your boat like a glove, and tow like a dream!

TRIPLE AXLE





TIEZB 26 - 30 9500

TIAB 30 - 34 12000



TIEZR 26 - 30 9500



Whether you've got a 14' mini-toon or a whopping 28' long tri-toon weighing up to 6800lbs, EZ Loader has you covered! EZ Loader has 21 different pontoon trailers to choose from. Available in aluminum, galvanized or our new black/silver textured powder-coat, with options and accessories to fit every need. EZ Loader is how the pontoon world gets to the water!



PONTOONS *





TEZP 24-26/28 4700

TEZP 22 - 24 4325





EZP 20 - 22 2700

TEZP 20 - 22 3300



No matter what water vehicle you own, EZ Loader has a trailer to get you and your water vehicle safely to the water! With seven models to choose from in aluminum, galvanized or our new black/silver textured powder-coat, EZ Loader leads the pack in water vehicle







EZWV - 1150

EZWV - 2100





EZWV - 1250

EZWV - 2325



18 HOW THE WORLD GETS TO THE WATER WWW.EZLOADER.COM 19

OPTIONS & EXCHANGES

CAN'T FIND IT?

Don't forget we have over 1000 photographed parts in our online e-store

estore.ezloader.com

New disc brake's calipers resist corrosion and add additional protection



Sturdy EZ Loader pvcl oad guides help guide your boat in.



BUNK LOAD GUIDES

When the going gets rough, load guides A convenient medium-duty load guide that help you launch & load no matter what is easy to install and fits most small-tothe weather. Available on most models.



BRAKE FLUSH KIT

Help clean brake components with this flush! Useful in saltwater environments.



in tough saltwater conditions.

Bunk or roller vertical load guides – a

conditions. Available on select models.

T-BUNK LOAD GUIDE

medium EZ Loader boat trailers.



HYDRAULIC DRUM BRAKES

protection against corrosive elements.

CHINE LOAD GUIDES



hot-dipped galvanized for additional boat trailer is too long for its storage area. Available on many models.



SPARE TIRE AND CARRIER

EZ Loader's hydraulic drum brakes are New design. A perfect solution when your Get the additional peace of mind when traveling with an O.E.M. spare tire and Carrier. Many styles to choose from.



HOW THE WORLD GETS TO THE WATER

FOOTED TONGUE JACK

Heavy duty footed tongue jack provides a strong and sturdy solution for heavier trailer/tongue weight.



FIXED BUNK EXCHANGE

Unique low profile load guide system Available on select models. dealer if your model applies.



FIXED BUNK EXCHANGE ON Y-FRAME

For boats that require extra support on Extra boat support for y-frame boat trailer direct your trailer during launching and perfect assist for adverse water & weather centers & protects boat during & loading. smaller EZ Loader boat trailers. Ask your models. Ask your dealer if your model



JONBOAT EXCHANGE

Cross bunk to give extra support, adds longer bunks for jon boats and other flat bottom boats.



FOUR BUNK OPTION

Replaces the regular two bunk system



CHANNEL GLIDE BUNK COVERS

Adds two additional, fully adjustable EZ Loader copolymer bunk covers attach over With a heavy-duty 3x4 four bunk pivoting bunks to an existing two-bunk system. carpeted bunks and let your boat slide on & off the trailer with ease.



INBOARD CROSSMEMBER EXCHANGE

Special recessed cage helps protect handy flush kit. Attach a garden hose & your boat's inboard shaft and propeller during launching & loading.



ALUMINUM WHEEL

Upgrade your trailer with these hot new

aluminum wheels. Available in 13"

through 16" wheels

OWNERS MANUAL

EZ Loader's owner's manual provides maintenance instructions and safety tips. Free to any EZ Loader owner.



FOUR BUNK EXCHANGE

system for increased support.

KEEL PADS AND KEEL ROLLERS

For extra protection, A selection of 4", 5", 8" and 12" keel rollers are available, as well as a variety of keel pad sizes.



Adjusts to your boat perfectly during launching and loading. Automatic pivoting action. Adjustable height.



Want to update your boat trailer with the latest in patented non-marking roller technology? Ask your dealer today!

DONITOONIC

| | | A | ١L | _\ | J | Λ | Λ | | N | L | J | V | 1 | | | | | | | | | | | | | | | | | | | | | | | | | ŀ | " | J | N | | L | J | J | Ν | | | | | | | | | | | | |
|-------------------------------------|-------------------|------------------|--------------|--------------|--------------|--------------|--------------|---------------|--------------|--------------|---------------|---------------|--------------|---------------|--------------|--------------|--------------|--------------|--------------|--------------|--------------|--------------|--------------|-------------------------------|--------------|--------------|--------------|--------------|--------------|--------------|--------------|---------------|--------------|--------------|--------------|--------------|------------------------|----------------|------------|----------------|------------|----------------|----------------|----------------|------------|----------------|-------------|----------------|----------------|------------------|------------------|------------------|------------------|-----------------------|----------------|----------------|----------------|----------------|
| Approx. Shipping Weight | # 1111 | #//5 | #667 | 200# | 263# | 276# | 288# | #009 | #200 | 834# | #5// | 843# | #926 | #266 | 1200# | 1200# | 1403# | 1500# | 228# | 293# | #209 | #619 | #009 | #078 | 828# | 876# | #8001 | 1017# | 1200# | 1200# | 1438# | 147.5# | 1800# | 2234# | 2270# | 2220# | | 195# | 836# | 836# | #0/8 | #0/8 | 884# | 925# | 1083# | 1126# | #6011 | 1154# | 1157# | 1194# | #9611 | 1595# | 1730# | | #969 | 754# | #866 | 1205# |
| Approx. Overall Length | Ē | 18, 7, 21 | 20, 2" | 20. 2" | 20. 2" | 21. 2" | 27. 2" | 21.2 | 22' 9" | 22. 9" | 22' 9" | 22' 9" | 23. 6" | 23. | 26' 6" | 30, 6" | 30, 9" | 30' 2" | 20, 5" | 20, 5" | 21′ 2″ | 21' 2" | 21' 2" | 22.9 | 22.9" | 22' 9" | 23. 6" | 23. | 27. | 30, 6" | 30'9" | 55.9" | 33' 2" | 34.2" | 37' 2" | 40' 2" | | <u>-6</u> | .12 | '12 | 23. | 23' | 23' | 76' | 25' | 25' | 27. | 28. | 27. | 29' /+2' | 29' /+2' | 30'5"/+2' | 30'5"/+2' | | 23' | 25' | 27' | 29' 6"/+2' |
| Approx. Overall Width | "Ca |) 00 00 | 96 | .96 | .96 | .96 | .96 | | 96. | .96 | 102″ | 102″ | .96 | 102" | .96 | .96 | .96 | .96 | .96 | .96 | .96 | .96 | 102" | 90 | 707 | 102″ | .96 | 102″ | .96 | .96 | | 96 | 96 | .96 | 96 | .96 | | 96 | .96 | .96 | .96 | .96 | .96 | .96 | .96 | 96 | "96 | 96 | .96 | .96 | <u>.</u> 96 | 96 | .96 | | 100 | 100" | 100 | 100 |
| Approx. Width Between Fenders | <u>.</u> | 75" | 7.2 | 777" | 77.5" | 77.5" | 77.5" | , z | 80.5" | 77.5" | .98 | 84" | 77.5" | 83" | 77.5" | 77.5" | 77.5" | 77.5" | 77.5" | 77.5" | 77.5" | 77.5" | 83" | 80.5 77 F. | 86." | 84" | 77.5" | 84" | 77.5" | 77.5" | 77.5" | 77.5 | 77.5 | 77.5" | 77.5" | 77.5" | | 82" | 82" | 82" | 82" | 82" | 82" | 82" | 82" | 82" | 82" | 82" | 82" | 82" | 82" | 74" | 74" | | 84" | 84" | "84" | "+8 |
| Tire Size V | 7CL^UZ | STI75/80P13C | ST175/80R13C | ST185/80R13C | ST205/75R14C | ST205/75R14C | ST215/75R14C | ST205/75B14C | ST175/80R13C | ST205/75R14C | ST175/80R13C | ST205/75R14C | ST205/75R14C | ST205/75R14C | ST215/75R14C | ST215/75R14C | ST225/75R15D | ST235/80R16E | ST175/80R13C | ST205/75R14C | ST205/75R14C | ST215/75R14C | ST205/75R14C | S11/5/80KISC CT20E/75D1//C | ST175/80R13C | ST205/75R14C | ST205/75R14C | ST205/75R14C | ST215/75R14C | ST215/75R14C | ST225/75R15D | \$1225/75R15D | ST215/75B14C | ST225/75R15D | ST225/75R15D | ST225/75R15D | | ST 175/80R 13C | 20.5x8x10E | ST 185/80R 13C | 20.5x8x10E | ST 185/80R 13C | ST 195/75D 14D | ST 195/75D 14D | 20.5x8x10C | ST 175/80R 13C | 20.5x8x10D | ST 175/80R 13C | ST 175/80R 13C | 20.5x8x10E | ST 185/80R 13C | ST 215/75R14C | ST 225/75R15C | | ST 185/80R 13C | ST 195/75D 14D | ST 175/80R 13C | ST 185/80R 13C |
| Axle Style | 3 | Spring | Spring | Spring | Spring | Spring | Spring | Spring | Spring | Spring | Spring | Spring | Spring | Spring | Spring | Spring | Spring | Spring | Torsion | Torsion | Torsion | Torsion | Torsion | Torsion | Torsion | Torsion | Torsion | Torsion | Torsion | Torsion | Torsion | Iorsion | Torsion | Torsion | Torsion | Torsion | | Spring | Spring | Spring | Spring | Spring | Spring | Spring | Spring | Spring | Spring | Spring | Spring | Spring | Spring | Spring | Spring | | Spring | Spring | Spring | Spring |
| No. of Bunks | c | 7 0 | 1 0 | 5 | 2 | 2 2 | ۰ ، | ۱ ۸ | 1 ~ | 5 | 7 | 5 | 1 7 | 2 | 4 | 4 | 4 | 4 | 7 | 2 | 7 | 2 | 7 0 | 7 C | ۷ ر | 1 7 | 2 | 7 | 4 | 4 | 4 | 4 , | 1 4 | - 00 | ω | 7 | | | | | | | | | | | | | | | | | | Trailers | | | | |
| Weight Capacity | 0091 | 2200 | 2100 | 2450 | 2800 | 2800 | 3100 | 2012 | 4000 | 4000 | 4000 | 4000 | 5200 | 5200 | 6200 | 6200 | 7900 | 8200 | 2100 | 2800 | 2800 | 3100 | 3100 | 000% | 4000 | 4000 | 5200 | 5200 | 6200 | 6200 | 7900 | 7900 | 0006 | 12000 | 12000 | 12000 | 1850-6800 lb. Capacity | 1850# | 2150# | 2100# | 2100# | 2075# | 2700# | 2700# | 3300# | 3300# | 3850# | 3750# | 4325# | 4120# | #0024 | 2600# | #0089 | Pontoon Trailers | 2100# | 2800# | 3900# | #0025 |
| Model And Hull Length | Spring suspension | ALSOB 13-15 1800 | AI B 16-18 | ALB 16-18 | ALB 16-18 | ALB 18-20 | AI B 18-20 | AI 102B 18-20 | TAI B 18-21 | TALB 18-21 | TAL102B 18-21 | TAL102B 18-21 | TALB 20-23 | TAL102B 20-23 | TALB 21-25 | TALB 23-27 | TALB 23-27 | TALB 23-27 | AB 16-18 | AB 16-18 | AB 18-20 | AB 18-20 | A102B 18-20 | TAB 18-21 | TA102B 18-21 | TA102B 18-21 | TAB 20-23 | TA102B 20-23 | TAB 21-25 | TAB 23-27 | TAB 23-27 | IAB 26-30 | TIAB 26-30 | TIAB 27-31 | TIAB 30-34 | TIAB 32-36 | Pontoons: 1850-6800 | | EZP 16-18' | EZP 16-18' | EZP 18-20' | EZP 18-20' | EZP 18-20' | EZP 20-22 | TEZP 20-22 | TEZP 20-22 | TEZP 22-24' | TEZP 22-24' | TEZP 22-24' | TEZP 24-26/28'** | TEZP 24-26/28'** | TEZP 24-26/28'** | TEZP 24-26/28'** | NEW!! Aluminum | AP 18-20 | AP 20-22 | TAP 22-24 | TAP 24-26/28** |

| | B | L | J | N | K | | | | | | | | | | | | | | | | | | | | | | | | | | | | | | | | | | | | | | | | | | | | | | | | | | | | | | | |
|-------------------------------------|---------|---------|-----------|-----------|--------------|-----------|------------------|------------|------------------|----------------|------------------|----------------|----------------|----------------|---------------------------|----------------|----------------|--------------|----------------|----------------|-----------------|-----------------|-----------------|--------------------|--------------------|---------------------------------------|----------------|-------------------|----------------|----------------|--------------------------------------|---------------|---------------|---------------|---------------|--------------------------------|----------------|----------------|---------------|---------------|--------------|----------------|----------------|----------------|----------------|----------------|----------------|-------------------------------|----------------|----------------|----------------|----------------|----------------|---------------|----------------|---------------------|-----------------------|---------------------|---------------------|---------------------|
| Approx. Shipping Weight | 227# | 234# | 251# | #05Z | 321# | 300# | 310# | 352# | 392# | #46# | 27.4 | #169 | #929 | 622# | 638# | #/c9 #/29 | #649 | #059 | #049 | 640# | #006 | #006 " | #856 " | " 912# | | #2011 | #6111 | 1133# | | | | | | 2015# | 2055# | 2596# | 2431# | 2455# | 4250# | 4400# | 352# | #505 | 504# | 460# | 545# | 217# | 254# | 549# | #769 262# | #219 | #£19 | #609 | 624# | #008 | #008 | 827# | #168 | | 1080# | 1095# |
| Approx. Overall s Length | .9I | 16'2" | <u>.</u> | | <u>, 19</u> | : EL | . ₆ L | (6L | . ₆ 1 | | 1 6 6 | | 21' 5" | 20' 5" | 20'3" | 2.1.5 | 21' 5" | 21' 3" | 23' 8" | 23'8" | 24' 6"/+2' | 22, 4"/+1, 4 | 22' 3"/+1' 3" | 22' 3"/+1' 3 | 22' 3"/+1' 3" | 25'/+1' 6" | 25'/+1'6" | 25/+1 6" | 30.3 | 26' 3"/+2' | 26' 3"/+2' | 30'3" | 28' 3" | 30'3" | 30'3" | 30.6 | 31,6" | 31' 6" | 34'8" | 38'8" | 17' 8" | <u>-</u> 61 | 9.6L | | 21' 4" | 20' 4" | ,LZ | 'T2 | 21. 4" | . '12 | 22' 4" | 21' 4" | 22' 4" | 23' | 25' | 23' 6"/+1' 3" | 23' 6"/+1' 3" | 23'6"/+1'3" | 25'/+1' 3" | 25'/+1'3" |
| Approx. Overall Width | 26 | | | 20.0 | 67 | | | 74" | "42 | 80. | .06 .06 | מ מ | 96 | .96 | 102" | | 96 | 102" | . 96 | 102 | 96 | <u>"</u> | 96 | 102" | 102" | 96 | | 102 | 102" | .96 | "96 | 96" 102" | .96 | .96 | 102" | 96 | 96 | 102" | 102" | 102" | 08 | 80 | 06 | 90 | 95" | .96 | 102 | | 96 | 102" | .96 | 96 | | 96 | 102" | 96 | | | | 102" |
| Approx. Width Between Fenders | 45" | 45" | | | t 10 t 14 | 54" | 54" | | 28" | | 75" | :77 | "77" | "77 | 83" | | "77" | 83" | "77" | 78" | 78" | - C | 22 | | 83" | 77" | 83" | 83" | 83" | | | 76" 83" | | .92 | 82" | | | 83" | 77" | "77" | 99 | "49 | 74" | 76" | .92 | 8O" | -98 | 17. | | 83" | "77" | 14. | 83" | | 83" | 80 ₁ | // | 83 "2 | 08 | 84" |
| Tire Size | 480x8B | 480x12B | 480x8B | 480x12B | 480x12B | 480x12B | ST 175\80R 13C | 530x12C | ST 175\80R 13C | ST 175\80R 13C | ST 175\80R 13C | ST 205\75R 14C | ST 205\75R 14C | ST 205\75R 14C | ST 205\75R 14C | ST 215\75R 14C | ST 215\75R 14C | ST215\75R14C | ST 215\75R 14C | ST 225\75R 15D | ST 225\75R 15D | ST 175\80R 13C | ST 205\75R 14C | ST175\80R13C | ST205\75R14C | ST 205\75R 14C | ST 205\75R 14C | ST205\75R14C | ST215/75R14C | ST 215\75R 14C | ST 225\75R 15D | ST225\75R15D | ST 235/80R16E | ST 235/80R16E | ST235\80R16E | ST 225\75R 15D | ST 225\75R 15D | ST225\75R15D | LT235/85R16G | LT235/85R16G | 530 X 12C | ST 175\80R 13C | ST 175\80R 13C | ST 185\80R 13C | ST 185\80R 13C | ST 175\80R 13C | ST 185\80R 13C | ST 205\75R 14C | ST 205\75R 14C | ST 205\75R 14C | ST 205\75R 14C | ST 215\75R 14C | ST 215\75R 14C | ST225/75R 15D | ST 225/75R 15C | ST 175\80R 13C | ST 175\80R 13C | ST 205\75R 14C | ST 205\75R 14C | ST 205\75R 14C |
| Axle Style | Spring | Spring | Torsion | Torsion | Spring | Torsion | Spring | Spring | Spring | Spring | Torsion | Torsion | Torsion | Torsion | Torsion | Torsion | Torsion | Torsion | Torsion | Torsion | Torsion | Torsion | Torsion | Torsion | Torsion | Torsion | Torsion | Torsion | Torsion | Torsion | Torsion | Torsion | Torsion | Torsion | Torsion | Torsion | Torsion | Torsion | Torsion | Torsion | Spring | Spring | Spring | Spring | Spring | Spring | Spring | Spring | Spring | Spring | Spring | Spring | Spring | Spring | Spring | Spring | Spring | Spring | Spring | Spring |
| No. of Bunks | 7 | 2 5 | 7 0 | 7 (| ۷ | 7 | 2 | 7 | 2 | 5 5 | 7 7 | 1 2 | 7 | 2 | 7 0 | 1 7 | 2 | 7 | 7 0 | 7 2 | 7 | 2 | 1 7 | 2 | 7 | 7 0 | 7 7 | 7 | 4 | 4 . | 4 < | 1 4 | 4 | 4 | 4、 | † 4 | + 4 | 4 | 4 | 4 | 2 | 7 | 7 0 | 7 2 | 7 | 2 | 7 | 7 7 | 7 7 | 7 | 7 | 7 | 7 7 | 7 | 7 | 7 0 | 7 0 | 1 7 | 7 | 7 |
| Weight Capacity | #009 | #008 | #002 | #0001 | 1225# | 1250# | 1250# | 1400# | 1650# | 2000# | 2300# | 2350# | 2350# | 2800# | 2800# | 3100# | 3100# | 3100# | \$100# | 3700# | 3700# | #0007 | #0004 | #000+ | #0004 | #0027 | #\00# 2200# | 200# | 2200# | 2800# | #0089 | 7500# | #200 | #200 | #2008 | #0006 | 12000# | 12000# | 15500# | 15500# | 1480# | 2000# | 2100# | 2350# | 2350# | 2100# | 2300# | 2450# | 2800# | 2800# | 2800# | 3100# | 3100# | 3400# | 3400# | #0007 | #0004 | #0004 | #0025 | #4004 |
| Model And Hull Length | EZT 14' | EZT 14' | EZB 12-14 | EZB12-14' | EZ W 12-14 | EZ 14-17' | EZ 14-17' | EZN 14-17' | EZN 14-17' | EZ 14-17' | EZW 14-18' | EZ 15-18' | EZ 17-20' | EZ 15-18' | EZ102 15-18' EZ 17-20' | EZ 15-18' | EZ 17-20' | EZ102 17-20' | EZ 19-22' | EZ 17-20' | EZ 19-22/24' ** | TEZ 17-20/22'** | TEZ 17-20/22'** | TEZ102 17-20/22'** | TEZ102 17-20/22'** | TEZ 19-22/24*** TEZ103 19-22/34*** | TEZ 19-22/24** | TEZ102 19-22/24** | TEZ102B 23-25' | TEZ 23-25/27** | TEZB 23-25/27*** TEZB 23-25/27*** | TEZ102 26-30' | TEZB 25-27' | TEZB 28-30' | TEZ102 26-30' | EZB 26-50 EZB 30-34/36 ** | TIEZB 26-30' | FIEZ102 26-30' | TIEZ102 29-31 | FIEZ102 32-35 | EZL80 13-14' | EZL80 15-16' | EZL90 14-18' | EZL90 15-16 | EZL90 17-19' | EZL96 15-17' | EZL102 15-18 ' | EZL96 15-18' EZI 96 19-22' | EZL96 15-18' | EZL102 15-18' | EZL96 17-20' | EZL96 15-18' | EZL102 17-20' | EZL96B 17-20 | EZL102 17-20' | TEZL96 17-20\22' ** | TEZL 102 17-20\22' ** | TEZL102 17-20\22'** | TEZL96 19-22\24' ** | TEZL102 19-22\24'** |

| | F | S (| O | L | J. | _(| | R | | 5 | | | | | | | | | | | | | | | | | | | | | V | VA | TE | ĒR | V | Eŀ | IIC | LE | - |
|--------------------------|---------|----------------|----------------|----------------|----------------|----------------|----------------|----------------|----------------|----------------|----------------|----------------|----------------|----------------|----------------|----------------|----------------|----------------|----------------|----------------|--------------|----------------|----------------|------------------|----------------|----------------|----------------|----------------|----------------|----------------|----------------|---------|----------|---------|-----------------|----------------|--------------------------------------|----------|----------------|
| Shipping Weight | 346# | 422# | #565 | 218# | #965 | 672# | #989 | 672# | 682# | #289 | #669 | 713# | 721# | 982# | #0001 | 1218# | 1350# | 1640# | 1787# | 1829# | 2197# | 2631# | 2837# | 3000# | 222# | 294# | #809 | #299 | 682 # | #269 | 708# | 221# | 265# | 277# | 260# | 625# | | 768# | 200# |
| Overall S Length | 18, 9" | <u>-6</u> | <u>.</u> 61 | 19' 4" | 19' 4" | 20' 4" | 21' 4" | 20' 4" | 20, 2" | 21' 4" | 20' 4" | 21' 4" | 21' 2" | 22' 2"+1' 3" | 22' 2"+1' 3" | 25'+1' 6" | 25' 6"+1' 6" | 26' 6"/+2' | 26' 6"/+2' | 26' 6"/+2' | 28' 4" | 31' 3" | 31' 3" | 37' 2" /+2' | 19' 4" | 20' 4" | .12 | 21' 4" | 22' 4" | 21' 4" | 22' 4" | 13. | 13' 6" | 13' 6" | .9 .91 | 17' 6" | | 13' | 12' 6" |
| Overall Width | | 80" | 80 | .06 | .06 | .96 | .96 | 96 | 102" | .96 | .96 | .96 | 102" | .96 | .96 | .96 | .96 | .96 | .96 | .96 | .96 | .96 | .96 | "96 | .06 | "26 | 102" | .96 | .96 | .96 | " 96 | | 28" | 28 | _" 66 | 102" | | | 102" |
| Width Between Fenders | 54" | "49 | | 75" | 75" | "77" | "77" | "77 | 83" | "77" | "77" | "77" | 83" | 80 | .08 | "77" | "77" | | .92 | .92 | .92 | "77" | | "77 | 74" | .92 | 98 | | | | 77 | 45" | 45" | 45" | 82" | 87" | | 54" | .98 |
| Tire Size M | 480x12B | ST 175\80R 13C | ST 175\80R 13C | ST 175\80R 13C | ST 185\80R 13C | ST 205\75R 14C | ST 215\75R 14C | ST 215\75R 14C | ST 215\75R 14C | ST 175\80R 13C | ST 205\75R 14C | ST 205\75R 14C | ST 205\75R 14C | ST 215\75R 14C | ST 225\75R 15D | ST 225\75R 15D | ST235\80R16E | ST 225\75R 15D | ST 225\75R 15D | ST 225\75R 15D | ST 175\80R 13C | ST 185\80R 13C | ST 185\80R 13C | ST 205\75R 14C | ST 205\75R 14C | ST 215\75R 14C | ST 215\75R 14C | 480×12B | 480x12B | 480X12B | ST 175\80R 13C | ST 185\80R 13C | | 480x12B | ST 185\80R 13C |
| Axle Style | Torsion | Spring | Spring | Torsion | Torsion | Torsion | Torsion | Torsion | Spring | Spring | Torsion | Torsion | Torsion | Spring | | Spring | Spring |
| Rollers | 9 | 15 | 91 | 91 | 91 | 91 | 91 | 91 | 91 | 91 | 20 | 20 | 20 | 24 | 24 | 32 | 48 | 48 | 48 | 64 | 94 | 80 | 96 | 96 | 91 | 91 | 91 | 91 | 91 | 20 | 20 | _ | _ | - | 2 | 2 | Trailers | - | 7 |
| Weight Capacity | 1250# | 1525# | 2000# | 2100# | 2300# | 2350# | 2350# | 2800# | 2800# | 2800# | 3100# | 3100# | 3100# | #0004 | #0004 | #004 | 2700# | 2800# | #0059 | #0004 | 8300# | #0056 | 11500# | 11400# | 2100# | 2350# | 2300# | 2800# | 2800# | 3100# | 3100# | #008 | 1150# | 1250# | 2100# | 2325# | ater Vehick | 1250# | 2325# |
| Model And Hull Length | 14-17' | 14-17 | 14-17 | W 14-18' | W 14-18' | 15-18' | 17-20' | 15-18' | 102 15-18' | 17-20' | 15-18' | 17-20' | 102 17-20' | Z 17-20/22'** | Z 17-20/22'** | Z 19-22/24'** | Z 19-22/24'** | ZR 23-25/27'** | ZR 23-25/27'** | ZR 23-25/27'** | ZR 25-27' | ZR 26-30' | ZR 26-30' | :ZR 30-34/36' ** | L90 14-18' | L90 15-17' | L102 15-18' | L96 15-18' | L96 17-20' | L96 15-18' | L96 17-20' | \W\ | ~ | V | ^ | ^ | EW!! Aluminum Water Vehicle Trailers | ~ | > |

CAUTION: FOR PROPER LOAD DISTRIBUTION ON TANDEM AND TRIPLE AXLE TRAILERS, THE TRAIL WHEN LOADED, SHOULD BE PARALLEL TO THE GROUND WHEN ATTACHED TO THE TOWING VEHICL